FARRAGUT HS

MY VOICE, MY SCHOOL Parent/Guardian Survey 2015 Report

HOW TO READ THIS REPORT

Scale Color Codes (e.g. dark green ="Completely") I have opportunities to participate in making decisions that affect the whole school Survey Item % of each response category (e.g. 45% "Completely")

MEASURE SCORES

Scores are calculated by aggregating the response items in that measure, giving more weight to those reponse items that are harder to agree with.

 Because schools are compared to other schools in the district, performance may be labeled "weak" despite having a majority of positive responses to individual items.

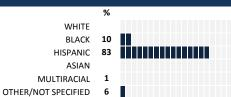


RESPONSE RATE

My School's Response Rate 40%

- Results not reported for schools with a response rate less than 30%.
- Response rate estimated by dividing the school's April 2015 enrollment by total number of children parents report having at the school.

SURVEYED PARENT RACE



SCHOOL RECOMMENDATION

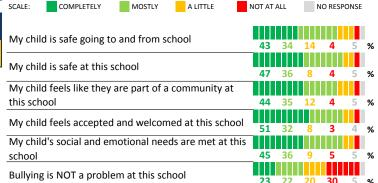
How likely are parents to recommend this school, on a scale of 1 to 10?

My School's Average Score

7.6

SCHOOL SAFETY

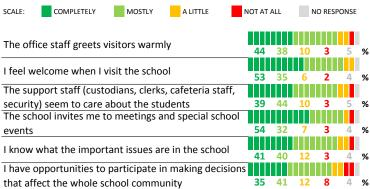
How much do you agree with the following statements about your child's school?



SCHOOL COMMUNITY

My School's Score	49	NEUTRAL
-------------------	----	---------

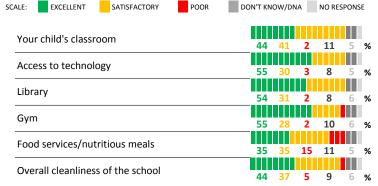
How much do you agree with the following statements about your child's $\$ school?



QUALITY OF FACILITIES

My School's Score	60	STRONG
-------------------	----	--------

How would you rate the quality of the following facilities at your school?



PARENT-TEACHER PARTNERSHIP

My School's Score 58 NEUTRAL

How much do you agree with the following statements about your child's						
teacher?						
SCALE: COMPLETELY MOSTLY A LITTLE	NOT AT	ALL	N	O RESF	ONSE	
The teacher(s) respects me				ш		
The teacher(s) respects me		21	2	0	4	%
The teacher(s) does his or her best to help my child						
learn	63	26	6	0	4	%
The teacher(s) always has my child's best interest in						
mind	61	30	4	1	5	%
I am comfortable sharing my concerns with this						
teacher(s)	58	30	6	2	4	%
My shild can learn a let from this teacher(s)						
My child can learn a lot from this teacher(s)	57	32	5	1	5	%
My child will be more successful as an adult because						
of this teacher(s)	58	31	6	0	5	%
The teacher(s) let me know what they are working						
on in class	48	32	12	3	4	%
The teacher(s) contacts me personally to discuss my						
child (strengths, weaknesses)	43	31	12	10	4	%
The teacher(s) provides suggestions for how to	T	Ш				
support my child in school	51	31	8	5	4	%

ADDITIONAL ITEMS

How much do you agree with the following statements?

SCALE: COMPLETELY MOSTLY A LITTLE	NOT AT ALL NO RESPONSE
I'm happy with my child's summer learning opportunities.	46 39 9 1 4 %
I feel like grading practices in this school are fair	45 40 8 3 5 %
The children at this school respect the school staff	39 42 12 2 5 %

